



Table of contents

Local Government Elections in Tasmania

Report on the 2002 Break O'Day Council Election

List of Councillors following the 2002 elections

Councillor results

Mayor and Deputy Mayor results

Recount result

Local Government Elections in Tasmania

Every second (even) year elections are held in all (29) councils for the positions of mayor and deputy mayor and half the councillor positions. Where required, by-elections are held concurrently for vacancies that have occurred since the last elections.

The Tasmanian Electoral Office (TEO) supervises the conduct of elections in accordance with the *Local Government Act* 1993. Elections by postal ballot have been held in 1994, 1996, 1999 (deferred from 1998), 2000 and 2002, with the next elections due in October 2004.

Since 2000 mayors and deputy mayors are elected directly by the electors in each municipal area.

Candidate information booklets and complete election results for the state are available from the TEO and are posted on the TEO website www.electoral.tas.gov.au.

2002 Election timetable

Notice of election published Saturday 14 September

Electoral rolls closed 6 pm Thursday 19 September

Nomination period 23 September — 12 noon on 2 October

Nominations closed 12 noon Wednesday 2 October

Nominations announced &

draw for ballot paper positions 12 noon Thursday 3 October

Ballot material delivered to electors 15–18 October Polling period 15–29 October

Close of poll 10 am Tuesday 29 October

Casual vacancies

Casual vacancies are filled by recount where possible, unless the vacancy occurs within 6 months of a forthcoming election. Only unelected candidates from the relevant election may contest a recount. A candidate elected at a recount serves until the next council election. If a recount is not possible, a by-election is held—with the candidate elected to serve for the remainder of the term of office of the original councillor.

Elector polls

A council may hold an elector poll on any issue it determines. It may also be required to hold an elector poll following petitions from electors in accordance with Part 6 of the Act. A council is not bound by the result of an elector poll.

Electoral system

Voting in Tasmanian local government elections is not compulsory.

Elections for councillor positions are conducted using a system modelled on the Hare-Clark method of proportional representation used in Tasmanian House of Assembly elections.

Mayoral and deputy mayoral elections use a preferential system similar to that used for Tasmanian Legislative Council and Federal House of Representatives elections.

Report on the 2002 Break O'Day Council Election

Elections were held for the positions of Mayor and Deputy Mayor for 2 year terms, and 4 Councillors for 4 year terms.

5075 Break O'Day electors were enrolled for the 2002 elections, comprising 4283 (84.39%) from the State House of Assembly roll and 792 (15.61%) from the General Manager's roll.

70.84% of Break O'Day electors returned their ballot papers in comparison with 57.48% statewide.

Recount

One recount was held between the 2000 and 2002 elections. Councillor Tony Rawnsley resigned from the Break O'Day Council on 13 September 2001. Two unelected candidates from the 1999 Break O'Day election consented to contest the recount. The recount took place at noon Friday 28 September 2001. Full details are provided on the back page.

Candidates at the 2002 elections

Mayor			Councillors	
LEFEVRE, John	St Helens	*	CATO, Vic*	Scamander
LEGGE, Robert William	St Marys		HANSBERRY, Beris	Goulds Country
SALTER, Stephen Gordon*	St Marys	*	LEGGE, Robert William*	St Marys
		*	OSBORNE, Margaret*	St Helens
			STEWART, Barry	St Helens
		*	WARREN, John	St Helens
	LEFEVRE, John	LEFEVRE, John St Helens LEGGE, Robert William St Marys	LEFEVRE, John St Helens * LEGGE, Robert William St Marys SALTER, Stephen Gordon* St Marys * *	LEFEVRE, John St Helens

Deputy Mayor

HOLDER, Henry Burbury Fingal

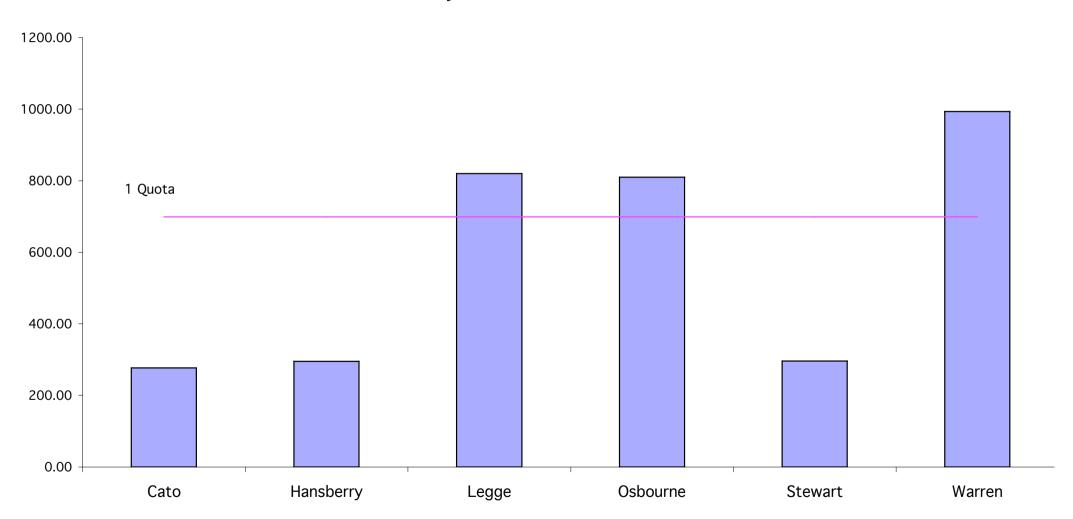
★ OSBORNE, Margaret* St Helens

- * denotes elected candidate
- * denotes seeking re-election

Break O'Day Councillors following the 2002 elections

Mayor	9 Councillors	
term ends 2004	term ends 2006	term ends 2004
SALTER Stephen Gordon	WARREN John	SALTER Stephen Gordon
Deputy Mayor	LEGGE Robert William	DALY W J (Bill)
Term ends 2004	OSBORNE Margaret	LE FEVRE John
	CATO Vic	McGIVERON John Charles
OSBORNE Margaret		HOLDER Henry

Break O'Day 2002 Councillor First Preferences



Break O'Day Council

Polling closed at 10am 29 October 2002

Number to be elected: 4

Returning Officer: Mr Davin Foulkes

Electors enrolled: 5075

Declarations returned: 3595

Response: 70.84%

Declarations rejected: 51

Declarations admitted: 3544

Rejection rate: 1.42%

Ballot paper adjustment: 0

Total ballot papers: 3544

Formal Votes: 3491

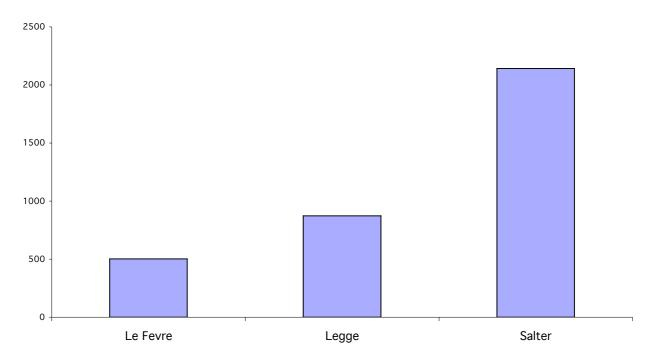
Informal ballot papers: 53

Informality rate: 1.50%

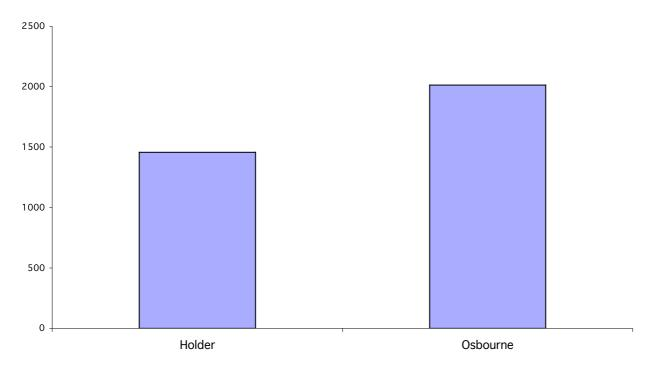
Quota = 699

		Candidates									
		Cato	Hansberry	Legge	Osbourne	Stewart	Warren	Exhausted	Loss (Gain) by fraction	Total Votes	Remarks
Count 1	Total	277.00	295.00	820.00	810.00	296.00	993.00	0.00	0.00	3491	Warren elected 1, Legge elected 2, Osborne elected 3
Count 2	Votes transferred	113.39	49.74			130.86	-294.00	0.00	0.01		Warren's surplus distributed
Count 3	Progress totals	390.39	344.74	820.00	810.00	426.86	699.00	0.00	0.01	3491	
	Votes transferred	52.82	21.10	-121.00		47.07		0.00	0.01		Legge's surplus distributed
Count 4	Progress totals	443.21	365.84	699.00	810.00	473.93	699.00	0.00	0.02	3491	
	Votes transferred	38.91	32.47		-111.00	39.60		0.00	0.02		Osborne's surplus distributed
Count 5 to 8	Progress totals	482.12	398.31	699.00	699.00	513.53	699.00	0.00	0.04	3491	Hansberry excluded
	Votes transferred	213.25	-398.31			159.60		25.43	0.03		Hansberry's votes distributed
Count 9	Progress totals	695.37	0.00	699.00	699.00	673.13	699.00	25.43	0.07	3491	Cato elected 4

Break O'Day 2002 Mayor First Preference



Break O'Day 2002 Deputy Mayor First Preferences



Break O'Day Council

Polling closed at 10am 29 October 2002

Returning Officer: Mr Davin Foulkes

Mayor

Declarations admitted: 3544

Ballot paper adjustment: 0

Total ballot papers: 3544

Formal votes: 3516

Informal ballot papers: 28

Informality Rate: 0.79%

		Ca	andidates						
		Le Fevre	Legge	Salter	Exhausted Votes	Total Votes	Absolute Majority	Remarks	
Count 1	Total	502	872	2142		3516	1759 S	Salter elected	

Break O'Day Council

Polling closed at 10am 29 October 2002

Returning Officer: Mr Davin Foulkes

Deputy Mayor

Declarations admitted: 3544

Ballot paper adjustment: 5

Total ballot papers: 3539

Formal votes: 3469

Informal ballot papers: 70 Informality rate: 1.98%

	Candida	tes					
	Holder	Osbourne	Exhausted Votes	Total Votes	Absolute Majority	Remarks	
Count 1 Total	1456	2013	0	3469	1735 Os	bourne elected	_

Break O'Day Council - recount for Councillor

Recount due to the resignation of Councillor Tony Rawnsley 28 September 2001

Ballot Papers multiplied by 100

		CANDIE	DATES					
		САТО	MANSKEY	Exhausted Votes	Lost by fraction	Total Votes	Absolute majority	Remarks
Counts 1 to 5	Total	29232	26112	1137	3	56484	27673	Distribution of Rawnsley CATO elected